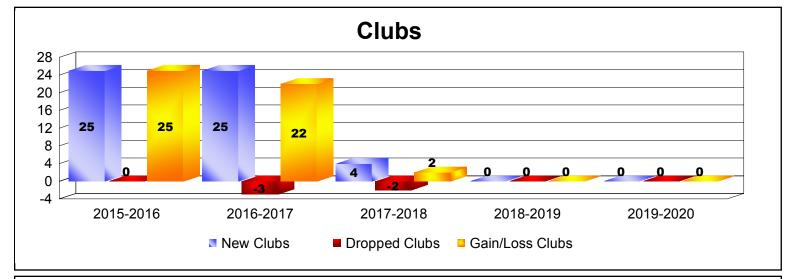
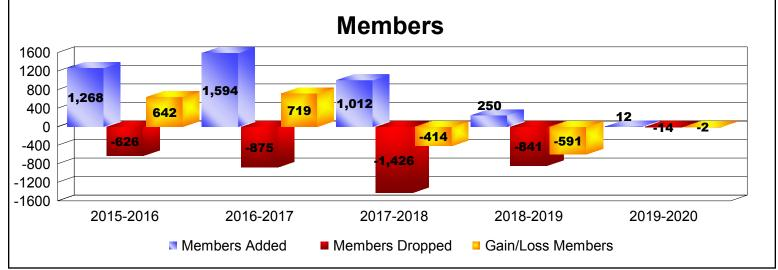
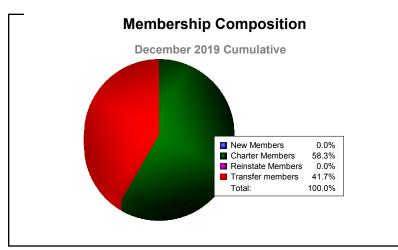
District 389

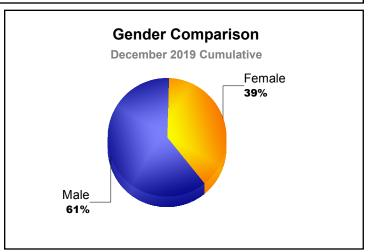
As of December 2019 Cumulative

Year	New Clubs	Dropped Clubs	Gain/ Loss Clubs	New Members	Charter Members	Reinstate Members	Transfer Members	Total Member Added	Total Members Dropped	Gain/ Loss Members
2015-2016	25	0	25	428	824	8	8	1268	-626	642
2016-2017	25	-3	22	789	777	11	17	1594	-875	719
2017-2018	4	-2	2	687	246	23	56	1012	-1426	-414
2018-2019	0	0	0	170	40	1	39	250	-841	-591
2019-2020	0	0	0	0	7	0	5	12	-14	-2
Average	11	-1	10	415	379	9	25	827	-756	71









MBR0065 Page 1 of 1 1/6/2020 4:34:18AM